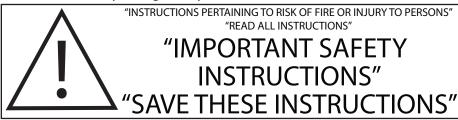


## RECESSED LIGHT




1-800-265-1833 (English) 1-800-567-2513 (French) 1-800-267-4427 (USA) Monday through Friday 8:00 AM to 5:00 PM E.S.T.



## TOOLS AND MATERIALS REQUIRED:

RL-2

06/08

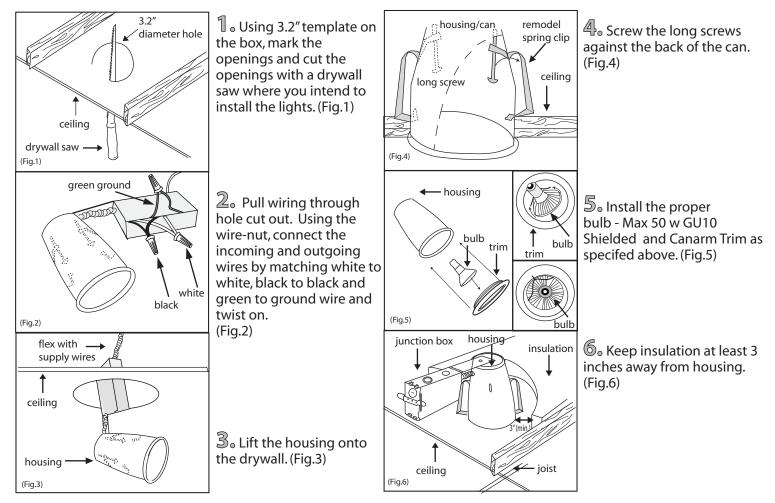


## **SAFETY PRECAUTIONS:**

- **1.TURN OFF ELECTRICAL POWER BEFORE STARTING INSTALLATION OF LIGHT FIXTURE.**
- 2. THIS PRODUCT MUST BE INSTALLED IN ACCORDANCE WITH THE APPLICABLE INSTALLATION CODE BY A PERSON FAMILIAR WITH THE CONSTRUCTION AND OPERATION OF THE PRODUCT AND THE HAZARDS INVOLVED.
- 3. CAUTION RISK OF FIRE. CONSULT A QUALIFIED ELECTRICIAN TO ENSURE CORRECT BRANCH CIRCUIT CONDUCTOR.
- 4. KEEP INSULATION AT LEAST 3 INCHES AWAY FROM HOUSING. (FIG.6)
- 5. CONNECT THE GROUND WIRE (BARE COPPER OR GREEN) FROM YOUR FIXTURE TO THE GROUND WIRE (BARE COPPER OR GREEN) OR GROUND SCREW IN THE ELECTRICAL OUTLET BOX.
- 6. CAUTION : RISK OF FIRE, ONLY USE CANARM 3" TRIM.
- CANARM MODEL NUMBER : T3SB01, T3PB01, T3TG01.

NOTE: Product May Not Look Exactly As Shown In Figures.

## **INSTALLATION:**



Imported By: CANARM LTD., 2157 Parkedale Ave., Brockville, Ontario, K6V 5V6, Tel: (613) 342-5424, Fax: (613) 342-8437